

## **BUILDING C IMAGERY**















MATERIAL LIST

1 PAINTED STUCCO


2 ALUM, PANEL

STONE TILE

## BUILDING C ELEVATION RENDERING








## BUILDING C MATERIAL SAMPLE














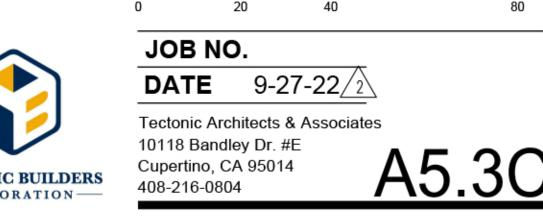


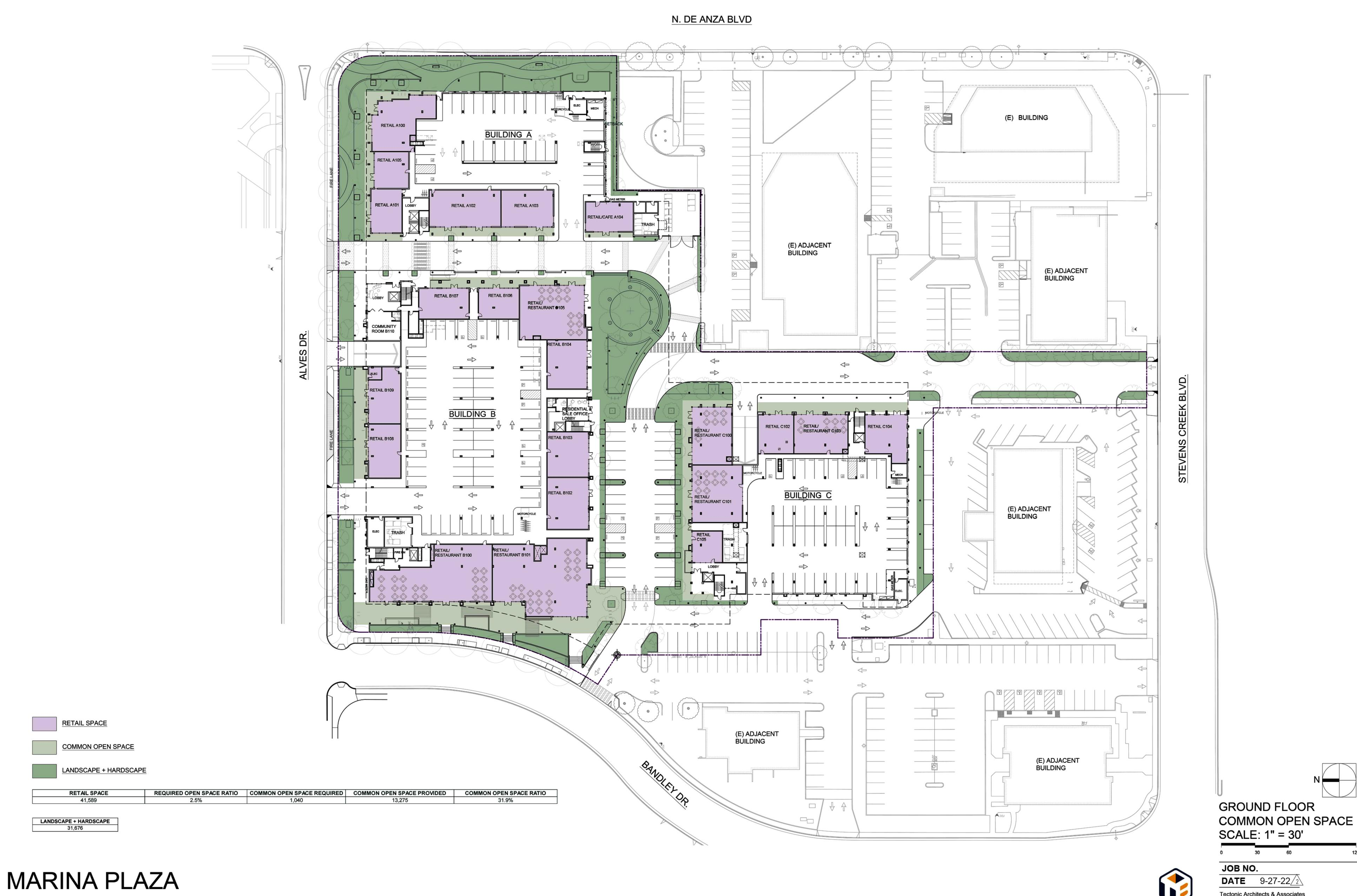


M: EXPOSED CONCRETE

BUILDING C COLOR AND MATERIAL SAMPLE SCALE: 1/16" = 1'



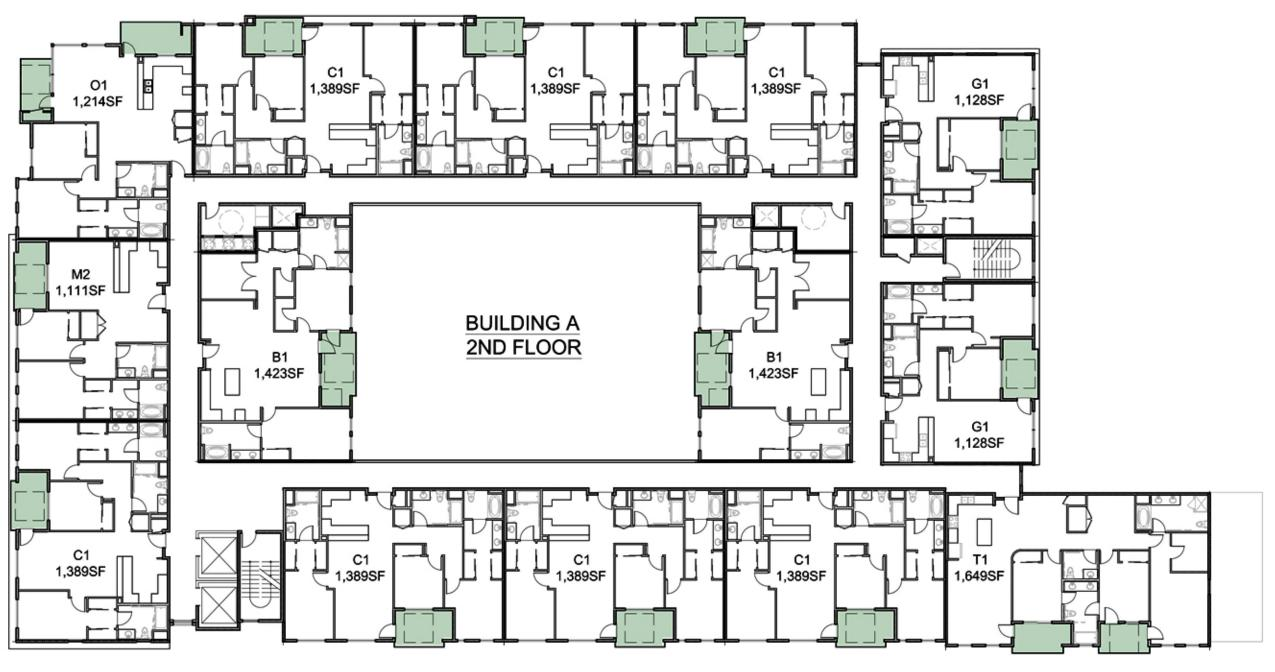




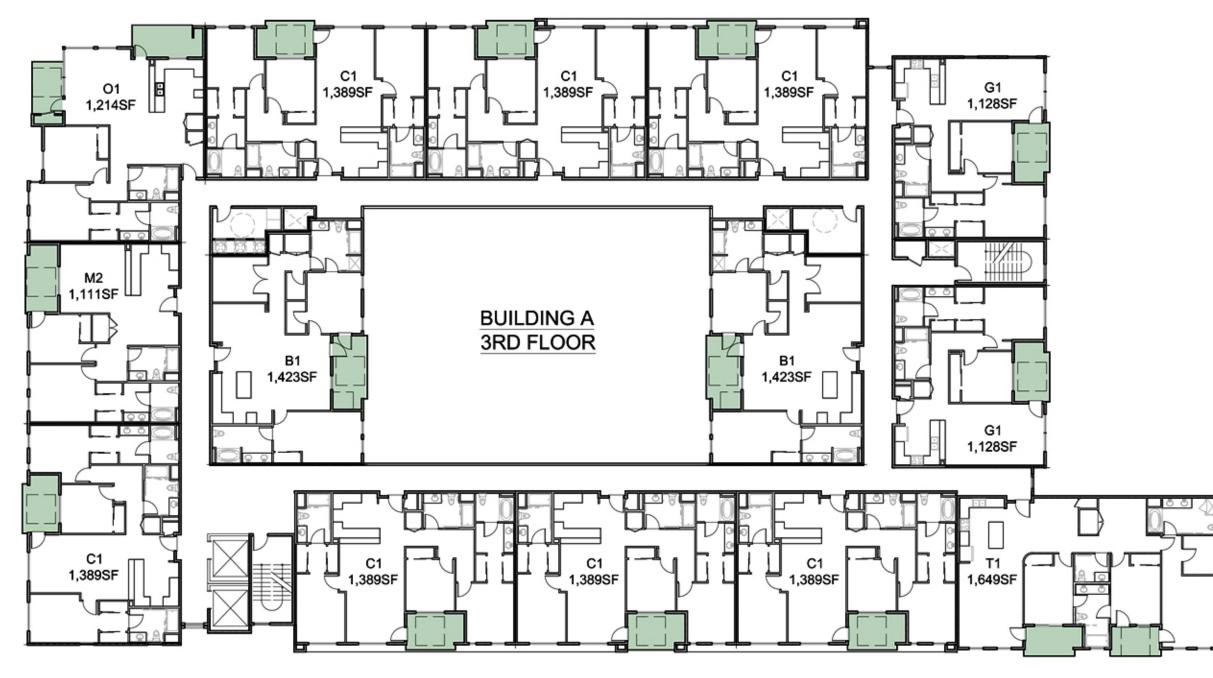




1ST FLOOR COMMON/PRIVATE OPEN SPACE



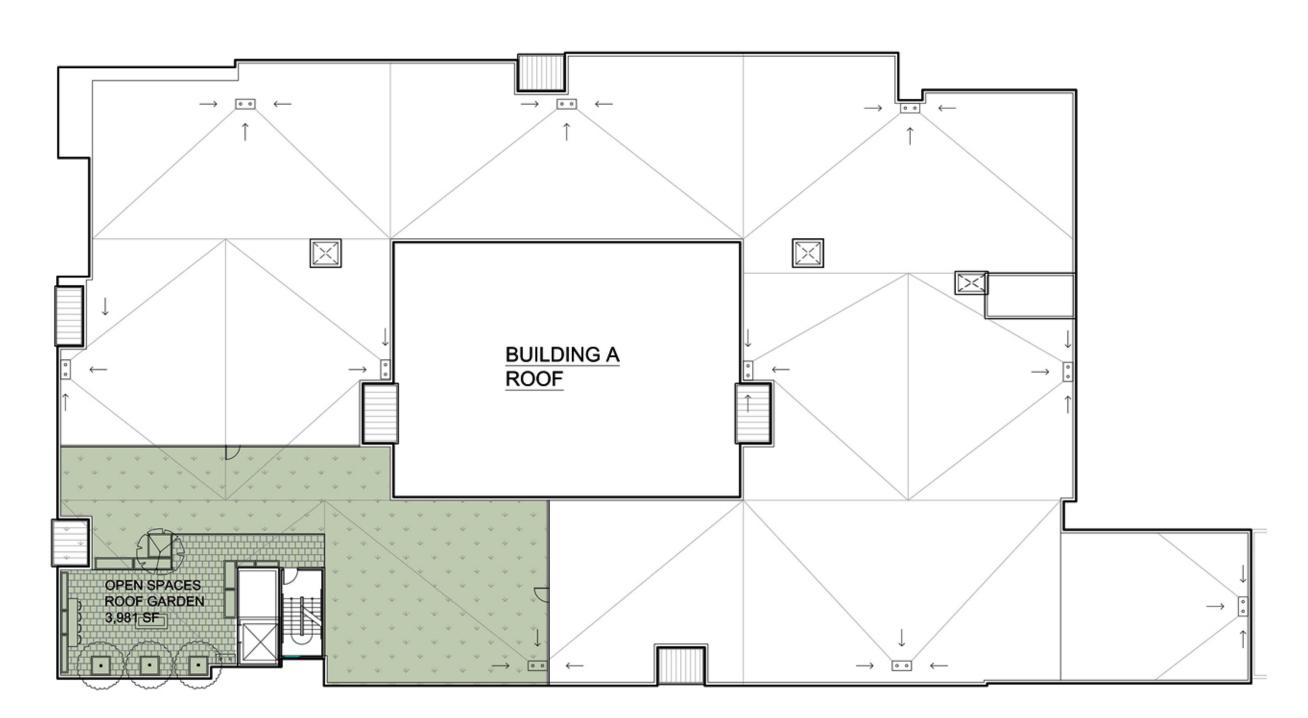
2ND FLOOR COMMON/PRIVATE OPEN SPACE



3RD FLOOR COMMON/PRIVATE OPEN SPACE



4TH FLOOR COMMON/PRIVATE OPEN SPACE



ROOF COMMON OPEN SPACE

6' x 6' CLEAR AREA
COMMON OPEN SPACE
PRIVATE OPEN SPACE

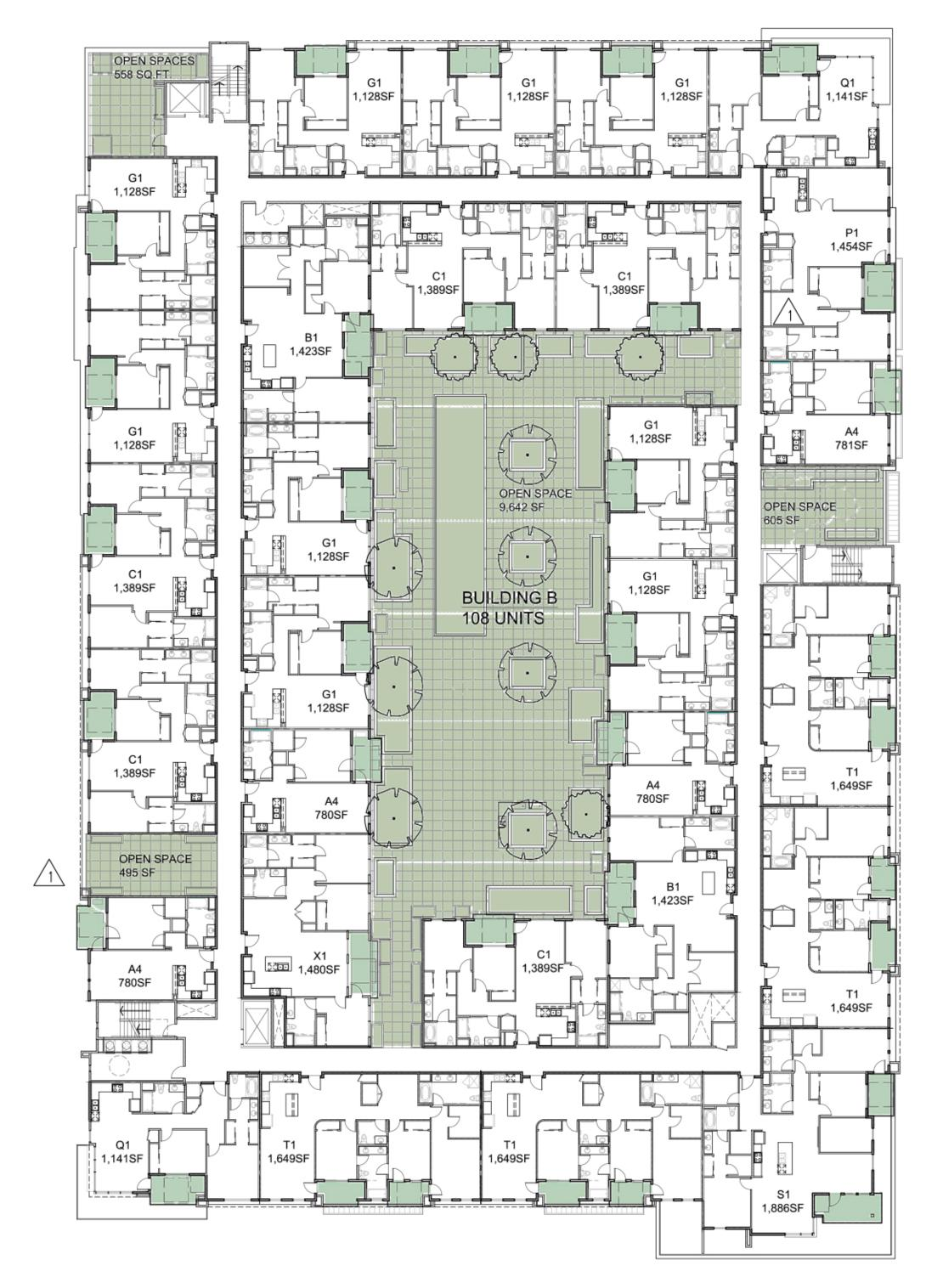
BUILDING A	UNII #	COMMON OPEN SPACE RATIO (PER UNIT)	COMMON OPEN SPACE REQUIRED	COMINION OPEN SPACE PROVIDED	PRIVATE OPEN SPACE RATIO (PER UNIT)	PRIVATE OPEN SPACE REQUIRED	PRIVATE OPENSPACE PROVIDED		
1ST FLOOR	14	150	2,100	4,100	60	840	1,130		
2ND FLOOR	14	150	2,100		60	840	1,229		
3RD FLOOR	14	150	2,100		60	840	1,229		
4TH FLOOR	14	150	2,100		60	840	1,397		
ROOF GARDEN				3,981					
SUB TOTAL	56	150	8,400	8,081 (-319 SF)	60	3,360	4,985 OK		

## MARINA PLAZA



NOT TO SCALE

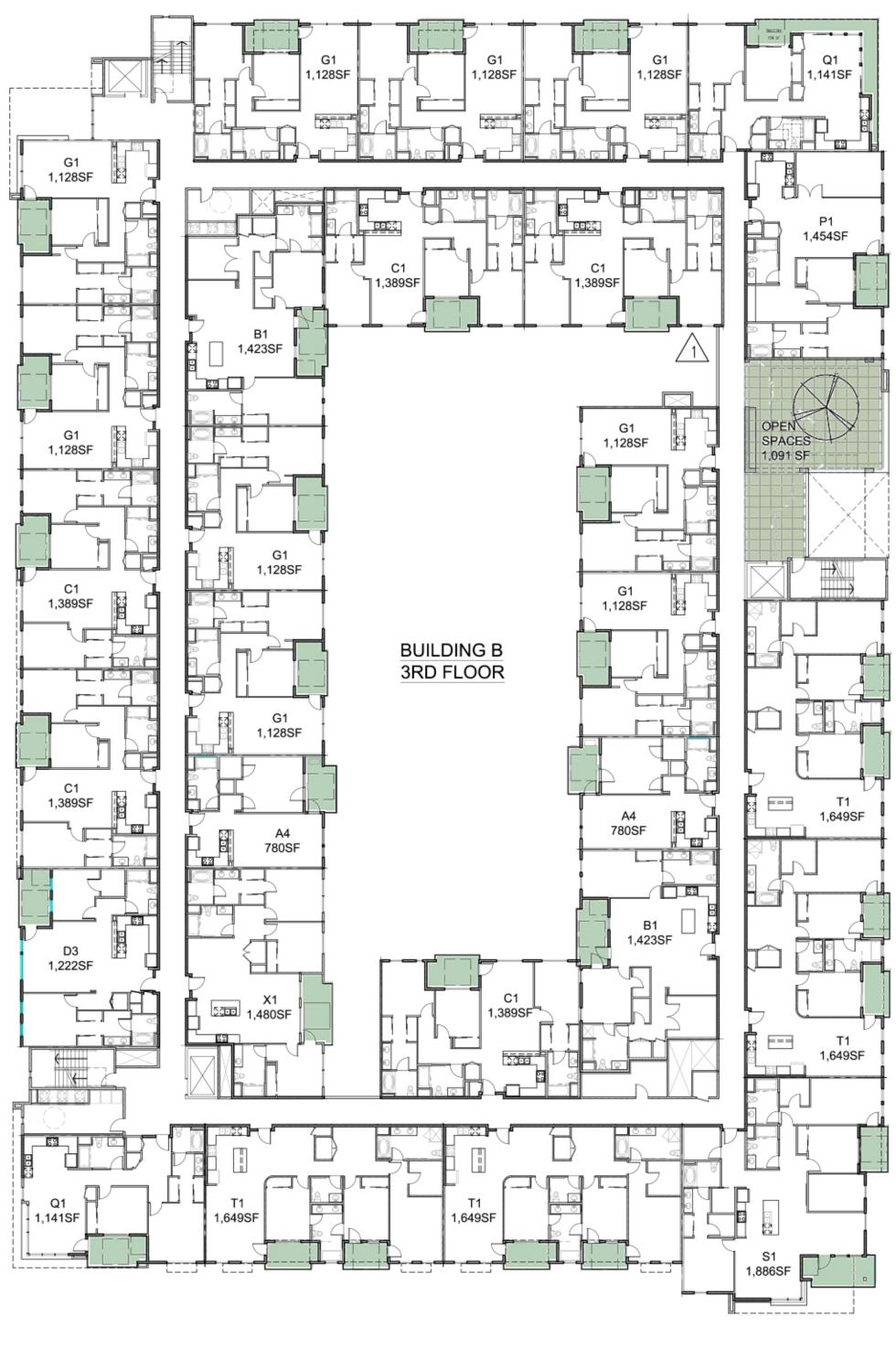
**BUILDING A OPEN SPACE** 



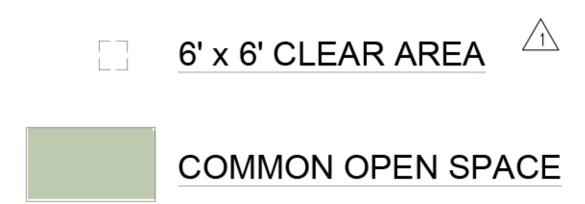
1ST FLOOR COMMON/PRIVATE OPEN SPACE



2ND FLOOR COMMON/PRIVATE OPEN SPACE



3RD FLOOR COMMON/PRIVATE OPEN SPACE





UNIT #	COMMON OPEN SPACE RATIO (PER UNIT)	COMMON OPEN SPACE REQUIRED	COMMON OPEN SPACE PROVIDED	PRIVATE OPEN SPACE RATIO (PER UNIT)	PRIVATE OPEN SPACE REQUIRED	PRIVATE OPENSPACE PROVIDED			
29	150	4,350	11,300	60	1,740	3,211			
29	150	4,350	292	60	1,740	2,525			
28	150	4,200	1,091	60	1,680	2,384			
86	150	12,900	12,683 (-217 SF)	60	5,160	8,120 OK			
$\bigwedge$									
	29 29 28	29 150 29 150 28 150	29     150     4,350       29     150     4,350       28     150     4,200	29     150     4,350     11,300       29     150     4,350     292       28     150     4,200     1,091	29     150     4,350     11,300     60       29     150     4,350     292     60       28     150     4,200     1,091     60	29     150     4,350     11,300     60     1,740       29     150     4,350     292     60     1,740       28     150     4,200     1,091     60     1,680			

MARINA PLAZA



JOB NO.

DATE 9-27-22 \( \frac{2}{2} \)

Tectonic Architects & Associates

10118 Bandley Dr. #E

Cupertino, CA 95014
408-216-0804

A 7.1B

NOT TO SCALE

BUILDING B OPEN SPACE